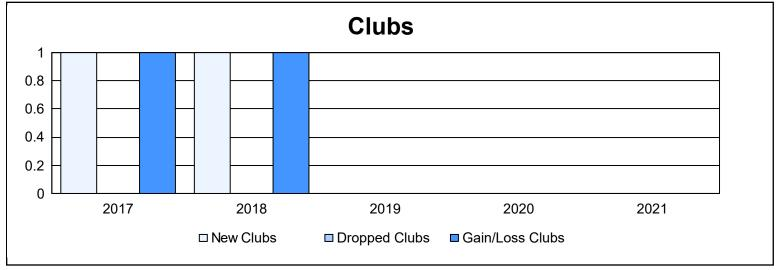
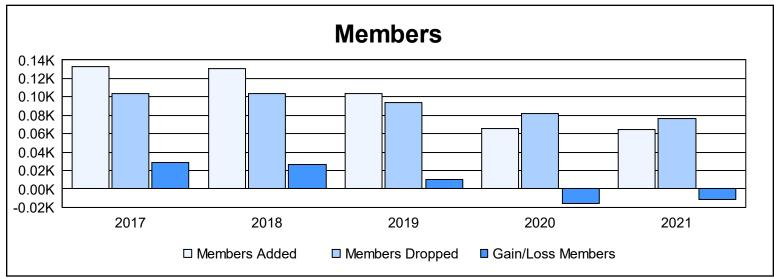
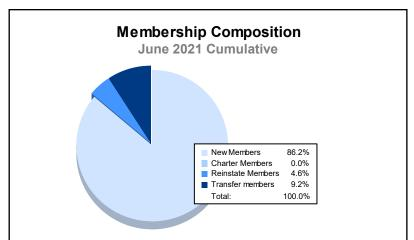
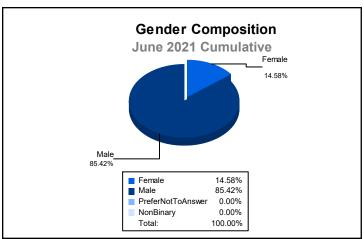
District 111BN As of June 2021 Cumulative

Year	New Clubs	Dropped Clubs	Gain/ Loss Clubs	New Members	Charter Members	Reinstate Members	Transfer Members	Total Member Added	Total Members Dropped	Gain/ Loss Members
2016-2017	1	0	1	70	52	3	8	133	104	29
2017-2018	1	0	1	100	20	1	10	131	104	27
2018-2019	0	0	0	89	5	2	8	104	94	10
2019-2020	0	0	0	62	0	0	4	66	82	-16
2020-2021	0	0	0	56	0	3	6	65	76	-11
Average	0	0	0	75	15	2	7	100	92	8









MBR0065 Page 2 of 2 5/10/2022 2:54:55AM